





Contract Bedroom Furniture

### INTRODUCTION

All twelve ranges set new standards of excellence in design and manufacture of free-standing furniture. The aim is simple - to become the best manufacturer of contract furniture for Residential and Nursing Homes, Schools, Universities, Hostels, County Council, Local Authorities and National Health Establishments in the UK.

Everything is designed to withstand many years of continued use.



All units have four-sided drawer boxes with all metal drawer runners. Backs to all units are solid 15mm or 18mm thickness

Castors: on all models All metal hinges: Consort range 90° All other ranges: fully opening 170°









The choice is yours from many colours. The fully assembled free-standing units are manufactured to your design.



#### Melamine

The textured melamine woodgrain surfaces offer superior levels of performance to that of wood veneered products in respect of their resistance to scratching, impact, staining, wet and dry heat, surface wear, water vapour and colour change.



## consort Range

Decorative moulding on all doors and drawer fronts highlight their elegant proportions which are complimented perfectly by their brass-bar styled handle.

Look at the colour choice - seven different finishes are available and all boards used on the furniture are actually manufactured in the same factory - ensuring our ability to offer an unparalleled and flexible range of products and service. The 90 degree all metal hinges, together with matching interiors make the Consort range one of the most economically priced ranges in the UK.



36" combi robe Finished in Cherry



I drawer + door bedside cabinet with lock Finished in Beech



The Consort Range combines traditional styling with the modern virtues of easy care melamine.





















All metal drawer runners



Bright brass type handle

# portland Range

The Portland Range provides all that is best in the craft of manufacturing modern bedroom furniture.

Durability throughout is seen with all doors and drawer fronts, tops etc. edged in 3mm PVC either matching in colour or even contrasting colours.

Portland is offered in six different colours with the combination greatly increased by the addition of contrasting edges to all pieces of furniture. In an effort to provide a robust, eye catching range Portland has been produced to withstand the rigours of Contract use. Additional features include matching interiors on all robes, 170 degree opening metal hinges and chrome hanging rail.



Drawer detail showing contrasting pvc coloured edges

### Solid backs to all units with matching wooden knobs



30" 4 drawer chest - Finished in Maple



#### Finishes available























# ABBOTSBURY Range

The Abbotsbury Range is designed to provide a collection of versatile pieces in four different colours.

The bold moulding manufactured in M.D. F. on all doors and drawers provide a traditional cottage appearance manufactured to a high quality.

These solid units create space and adapt easily to furnish the most difficult bedroom. With its high quality of solidness, solid wooden knobs, 170 degree metal hinges and chrome hanging rail, Abbotsbury is most distinguished in the contract furnishing market.





Colour contrasting centres are available in twenty-six different finishes



24" chest - Finished in Cherry



Wooden knob handles

#### Finishes available

Limed Oak







Warm Rich Cherry Maple



### sherborne Range

The Sherborne Range combines a classic "Farmhouse" style with a contemporary look. Its two-tone design is available in a choice of two colour schemes, Ivory / Warm Cherry and Ivory / Pine. The doors and drawer fronts are manufactured in a tongue and grooved panel style MDF to achieve a modern, top quality finish.





Finishes available



Ivory and Cherry



Ivory and Pine

Note: Cornice optional extra

### MARSHWOOD Range LULWORTH Range

The Marshwood and Lulworth Ranges offer alternative door designs with matching melamine carcasses. Marshwood doors are 'shaker' style, whilst Lulworth are routered and contoured. Both ranges are available in Golden Beech or Maple, and together with the Sherborne Range, represent the latest concept in contract bedroom furniture.



Finishes available





Golden Beech

# DORSET Range

Born out of our traditional ranges, the Dorset Range is pine finish furniture which has character and classic lines.

The timeless beauty of Antique Pine finish gives a most welcoming atmosphere to any room.

Manufactured to a very high specification Dorset Pine gives you durability at its best. Pine MDF door mouldings in 30mm fully framed on site, solid Pine knobs, 170 degree metal hinges — chrome hanging rail, solid drawer bottoms are all features which produce an extremely attractive product.



24" 4 drawer chest



Drawer detail







Wooden pine knob

From rustic to regency ...

The Ferndown Range is eye-catching and has the combined attributes of strength and stability.

Constructed using 18mm melamine faced materials the Ferndown Range incorporates the advantages of MDF which is ecologically friendly.

The visual appeal of shaped plinths, drawer fronts, doors, tops etc. is not its only attribute as it comes with smooth action metal drawer runners, 170° all metal hinges and is of solid construction that will endure for many years.



36" vanity unit Finished in Golden Beech



18" 2 drawer bedside + lock with shaped plinth. Finished in Maple



Alternative metal handle in antique finish



Hand waxed edges

#### Finishes available

Limed Oak



















For the Dining Room ...

Contoured MDF doors with stylish metal handles and strong solid metal legs to match, create a homely but modern look for the Shaftesbury range of dining furniture. Ideal for use in residential lounges or dining areas, the 170 degree hinges allow maximum access, whilst the melamine woodgrain tops are scratch, impact and stain resistant, retaining their original colour finish better than wood veneers when exposed to sunlight.

Available in classical Golden Beech or contemporary

Maple, the matching furniture achieves a domestic look
with contract quality.







54" dresser



36" dresser



Hi-Fi cabinet



36" sideboard



54" sideboard



Contemporary Maple Finish



TV / Video / DVD cabinet

### Finishes available





Maple

Golden Beech

# LOCKERS for Care Homes

Manufactured in 18mm thickness melamine panels throughout. A locker that is manufactured showing substantial cost savings using MDF and Chipboard core board. Lockable top storage for medicines or personal belongings together with flexible hinges on all doors.

All units are made with 360 degree swivel castors.

The surface of all units are Melamine easy clean, giving an extremely hygienic finish.

Please advise our sales office to quote for alternative sizes and finishes if substantial quantities are involved.





	specifications	s
Code	LK Locker	· C
Width	20"	
Height	39"	
Depth	20"	

Maple finish. For quantity, alternative colours available.



### introduction

With no hint of an institutional appearance, the Freestyle and Graduate ranges have been designed with sophisticated features at the same time meeting the needs for long life and durability.

The ranges create a homely environment with a specification ideal for student and keyworker needs. The success of the ranges to date are seen in universities, colleges, prisons as well as special need rooms throughout the UK.

The ranges can be made to your specification when looking at large volume schemes – if you require specials you only have to ask.



Careful research and years of experience have proved that contract furniture needs to be different from that used in a domestic environment and when you read the specification you will see why. Specification includes:

18mm MFC\* carcass throughout 18mm door and drawer fronts melamine faced MDF All chest/desk tops 25mm thickness 170° all metal hinges 4 sided drawer boxes 3mm PVC impact-resistant edging available in matching or

No handles - well designed cut-outs.

contrasting colours



Top box for extra storage Finished in Golden Beech



The Freestyle Range of furniture has been designed specifically for the contract market.

Standard finishes available for student range



Limed Oak











### GRADUATE Range

The Graduate range, as its name suggests is a range primarily for single person accommodation. Whether your requirement is for a school bed-sit, university room, nurses room, hotel or any other, you find the Graduate range meets all your needs.

Furniture for study, storage, sleeping, relaxing as well as hobbies is all featured in the Graduate range.

Bookshelves, writing desks and underbed storage units complete the needs of every key worker or student.

Specification includes:

18mm MFC\* carcass throughout

18mm door and drawer fronts – melamine faced MFC\*

All chest/desktops: 25mm thickness

170° all metal hinges

4 sided drawer boxes


3mm PVC impact-resistant edging — matching or contrasting colours

Large choice of handles





24" floor standing bookcase Finished in Maple







24" underbed box for storage Finished in Cherry

The Graduate Range is architect-led, offering maximum versatility.

Contrasting PVC edging with choice of handles

### specifications

All of the bedroom furniture shown opposite is available across all ten bedroom ranges.

For large volume schemes, alternative dimensions are available.

In accordance with our constant commitment to improve specification, we reserve the right to alter specifications without notice.







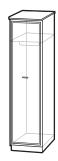




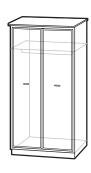


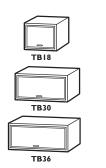


Code	2D18 2 Drawer bedside	3D18 3 Drawer bedside	ID18 I Drawer open bedside	IDD18 I Drawer & door bedside	3D24 3 Drawer chest	4D24 4 Drawer chest	5D24 5 Drawer chest
Width	18"	18"	18"	18"	24"	24"	24"
Height	19"	26"	26"	26"	26"	33"	40"
Depth	18"	18"	18"	18"	18"	18"	18"



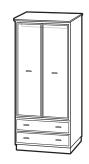












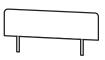
Code	WI8 Single Wardrobe L/H or R/H	W30 Double Wardrobe	W36 Large double Wardrobe	TB Top box	CW30 Combination Wardrobe	CW36 Combination Wardrobe	GW Gents 2 drawer robe
Width	18"	30"	36"	18" 30" 36"	30"	36"	30"
Height	72"	72"	72"	16" 16" 16"	72"	72"	72"
Depth	21"	21"	21"	21" 21" 21"	21"	21"	21"













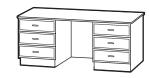
Code	MC Chest mirror	MD/T Dressing table landscape mirror	MW Full length wall mounted mirror	HB39 Single headboard	HB54 Double headboard	PB45 Student pinboard
Width	29"	33"	17"	36"	54"	45"
Height	29"	16"	47"	16"	16"	23"
Depth			-	-		













WD45 Writing desk (optional pull out tray)

30"

Code	3D30 3 Drawer chest	4D30 4 Drawer chest	5D30 5 Drawer chest	DT39 Single dressing table	DT60 Double dressing table	
Width	30"	30"	30"	39"	60"	
Height	26"	33"	40"	30"	30"	

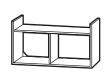


Depth

















Code	BC24 Freestanding bookcase	BC36 Freestanding bookcase	BC72 Freestanding bookcase	SU30 Wall mounted shelf unit	SU45 Wall mounted shelf unit	UB24 Student underbed box	VU24 Vanity unit	VU36 Vanity unit	VU39 Vanity unit
Width	24"	36"	36"	30"	45"	24"	24"	36"	39"
Height	39"	39"	72"	24"	24"	7"	36"	36"	36"
Depth	10"	10"	10"	10"	10"	36"	24"	24"	24"
















Code	SB36 Sideboard	SB54 Sideboard	D36 Dresser	D54 Dresser	HF Hi-Fi cabinet	TV TV/Video/DVD cabinet	LK Locker
Width	36"	54"	36"	54"	18"	36"	20"
Height	33"	33"	72"	72"	33"	16"	39"
Depth	18"	18"	18"	18"	18"	24"	20"











### **Camelot Furniture Limited**

Aizlewood's Mill, Nursery Street, Sheffield S3 8GG
Tel: 0114 282 3353 Fax: 0114 282 3354
Email: info@camelotfurniture.co.uk
Web: www.camelotfurniture.co.uk